

### SCHOOL SUCCESS PLAN

September 6, 2021



### PRINCIPAL MESSAGE

David Thompson Secondary School and Open Doors Alternate School are situated on the unceded and crossover territories of the Secwépemc and Ktunaxa People and on the land chosen as home by the Metis Peoples of BC.

School data is collected and reviewed from an number of sources each school year. Report cards are reviewed each term. Literacy is tracked in grade 8 through English Language Arts 8 grades, a reading assessment (CAT-4) and the District Wide Write. The CAT-4 assessment and District Wide Write continues in grade 9 and the Grade 10 Literacy Assessment follows. 2021-22 is the first year of the Grade 12 Literacy Assessment.

The Grade 10 Numeracy Assessment data is reviewed, along with grades assigned in math classes. Our goal is to develop a numeracy assessment for grades 8 and 9.

Other sources of data collected and reviewed are the Student Learning Surveys collected each year, office referrals, and various other relevant information available to us.


As a staff, we continuously review data in staff meetings, department head meetings, school-based teams, \* and grade level meetings. These can happen at various times but scheduled at the conclusion of each term. The analysis of this data determined how we approach planning for improvement.

We look forward to the challenge outlined in our mission statement: to engage and challenge students to think, to care, and to seize opportunities.

Glen Sage



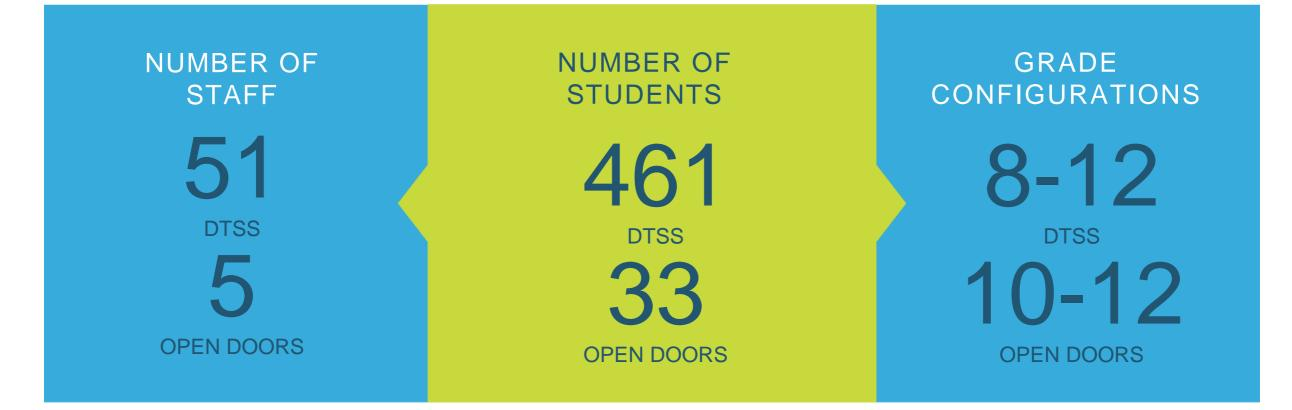






## SCHOOL DEMOGRAPHICS

David Thompson Secondary School Open Doors Alternate School Invermere, BC





# MISSION

We collaborate in the pursuit of each student's success as knowledgeable, caring, resilient, and contributing members of a global community.

h



Opportunity, equity, and success for ALL learners

\*

 $\pi$  $\sqrt{3}_{t}$ 

Page 04



**())** 

#### Respect

We foster respectful relationships that build trust, safety and well-being.

### Equity

We strive to build learning environments that are equitable, honour diversity and inclusion, are safe, caring and healthy places to work and learn.

### Integrity

We nurture a sense of self-awareness, responsibility and honesty to become environmental stewards and morally upright global citizens.



### Accountability

We are accountable for ourselves, our students and our communities for professionalism, transparency and quality results.



#### Innovation

We create learning opportunities that are high quality, place-based, creative, and that encourage students to reach their full potential.



## STRATEGIC PRIORITY ONE

### Equity and Inclusion



#### GOAL 1

Increase academic achievement for all students and in particular, Indigenous students.



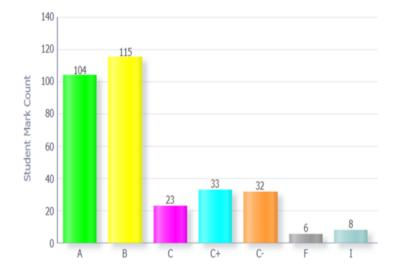
#### Indigenous Students – All classes Semester 1

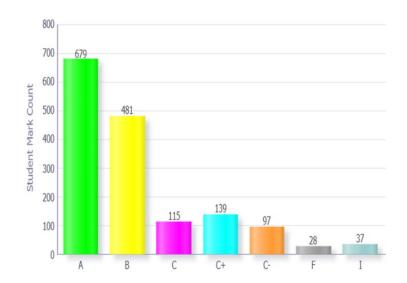
#### All Students - All Classes Semester 1

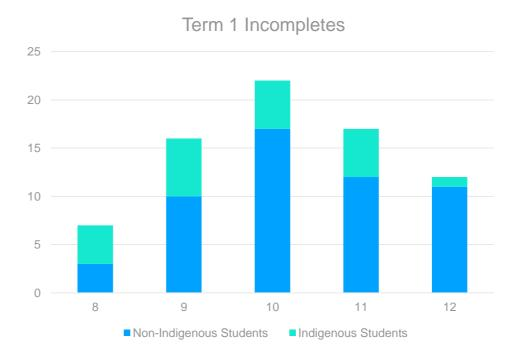
### SUCCESS FOR INDIGENOUS STUDENTS

Overall success in courses for Indigenous students in the first semester was very similar to non-Indigenous students.

However in terms 1, the number of Incomplete grades among Indigenous students was concerning, particularly for grade 8 and 9 students. Indigenous students make up 20% of the student population.







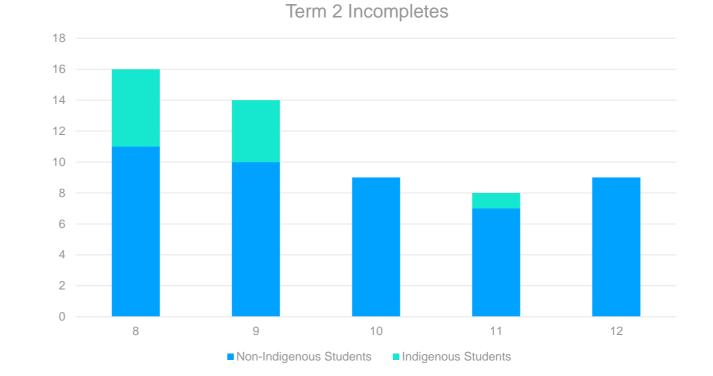


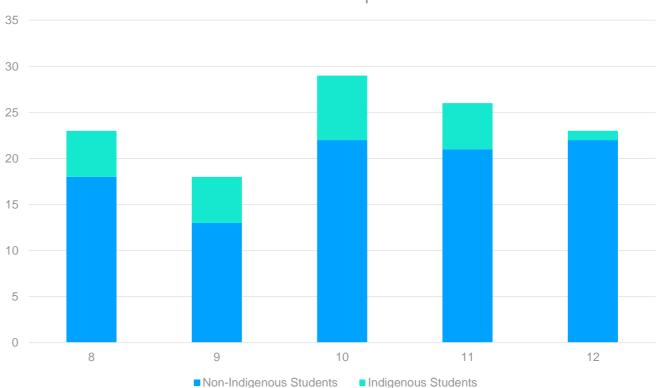
### SUCCESS FOR INDIGENOUS STUDENTS

In term 2, grade 8 and 9 Indigenous students had a higher representation of Incomplete grades.

Term 3 shows an overall increase in Incomplete grades for all students in each grade.

This data outlines the opportunity for all staff to improve results for learners, in particular, Indigenous learners prior to the end of the course.





Term 3 Incompletes



## STRATEGIC PRIORITY ONE

### Equity and Inclusion

#### STRATEGIC NARRATIVE:

Our Indigenous students have success rates similar to non-Indigenous students; however prior to the conclusion of the courses, there are higher incomplete rates, particularly for Indigenous students in grades 8 and 9. We can improve this by tracking and working with students more carefully prior to the end of each term.

#### STRATEGIC FOCUS:

Improve communication between classroom teachers, Aboriginal Education Support Workers and other staff by establishing an ongoing and fluid list of underperforming students.

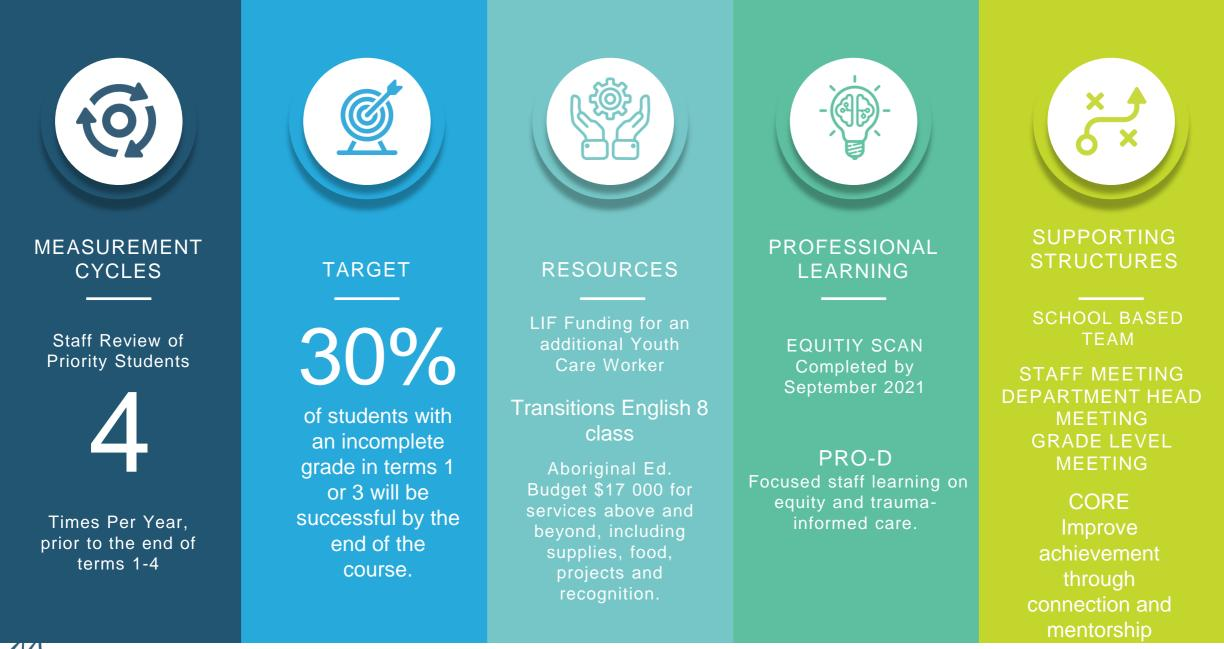
#### STRATEGIC INQUIRY:

To what extent will maintaining a school wide Student Priority List improve results for all underperforming students.





## STRATEGIC TARGETS AND MEASURES





## STRATEGIC PRIORITY TWO

### Success for all learners







#### MATH 10 RESULTS IN COMPARISON WITH THE GRADE 10 NUMERACY ASSESSMENT

43% of all students enrolled in Foundations Math & Pre-Calculus 10 and Workplace Math 10 in the first semester achieved an 'A' or a 'B'.

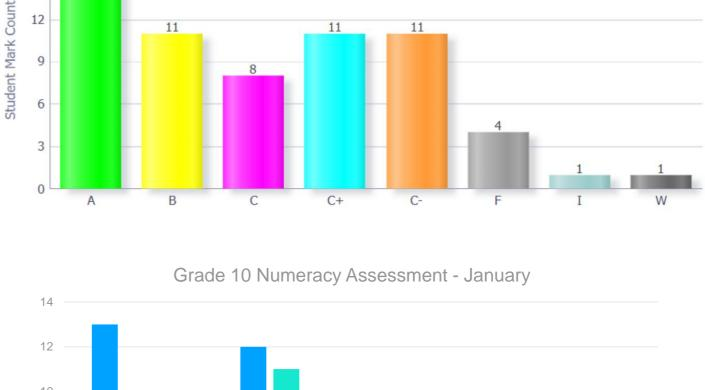
However, this does not match the score these same students obtained in their Grade 10 Numeracy Assessment in January. June's results for the Grade 10 Numeracy Assessment were higher, but it didn't change the overall pattern of more students achieving a 1 or 2, rather than a 3 or 4.

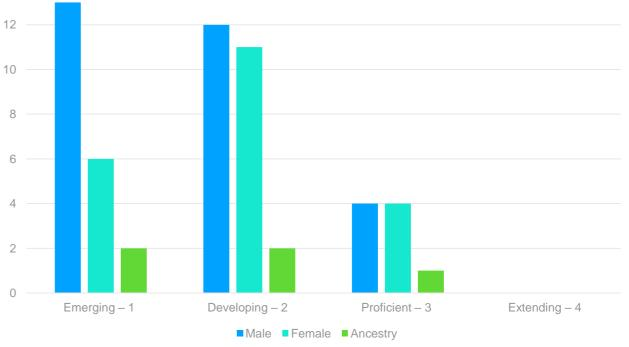
Despite positive report card grades in math 10 classes, student results on the Grade 10 Numeracy Assessment were significantly lower.

#### Letter Grades in FMP 10 and WPM 10 – 2020-21 Semester 1

18

15







## STRATEGIC PRIORITY TWO

### Success for all learners

#### STRATEGIC NARRATIVE:

The Grade 10 Numeracy Assessment is a graduation requirement and reported on grade 12 transcripts. Scores on the Grade 10 Numeracy Assessment do not match report card results in math 10 courses. There is a void of specific data to guide a focus for improvement.

#### **STRATEGIC FOCUS:**

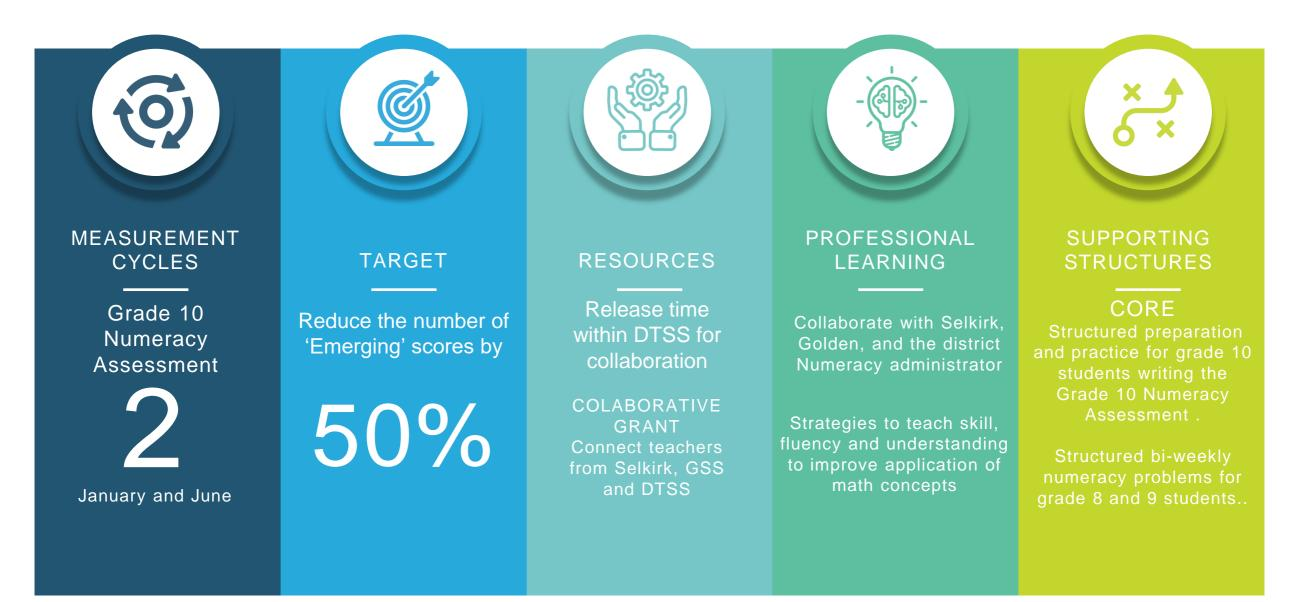
Our staff needs to gain a better understanding of the numeracy skill set (strengths and areas of growth) our grade 8 and 9 students.

#### STRATEGIC INQUIRY:

To what extent will implementing a grade 8 and 9 numeracy assessment impact the Grade 10 Numeracy Assessment results.




## STRATEGIC TARGETS AND MEASURES





## STRATEGIC PRIORITY TWO

### Success for all learners



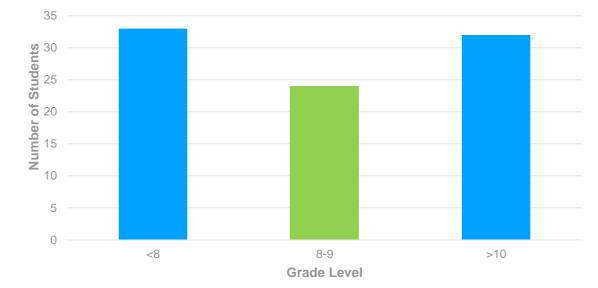


## LITERACY RESULTS

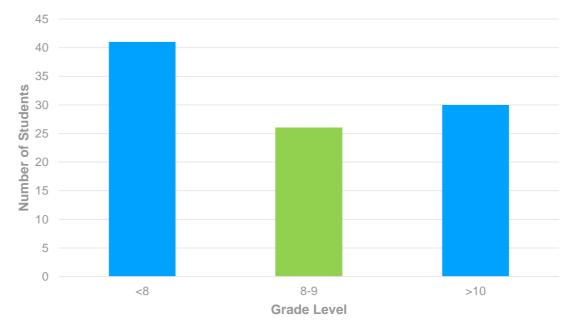
The CAT 4 Literacy Assessment measures Reading Comprehension and Vocabulary levels. The assessment is done each year in grade 8. The results from last year show the largest number of students performing below grade level.

This trend is similar to 2019-20 – our current grade 10 students.

DTSS staff will implement a schoolwide strategy to improve vocabulary at all grade levels. CAT 4 Vocabulary Grade 8 2020-21



CAT 4 Vocabulary Grade 8 2019-20





## STRATEGIC PRIORITY TWO

### Success for all learners

#### STRATEGIC NARRATIVE:

Transition meetings with our elementary schools indicate the students coming into grade 8 need added support in the areas of literacy and self-regulation. Furthermore, 39% of current grade 9s were below grade level in vocabulary, as shown on the CAT 4 assessment last year. This is the same percentage for our current grade 10s when they wrote the CAT 4 in grade 8.

#### STRATEGIC FOCUS:

Teaching staff will implement a weekly vocabulary list in all classes to assist in widening student's vocabulary.

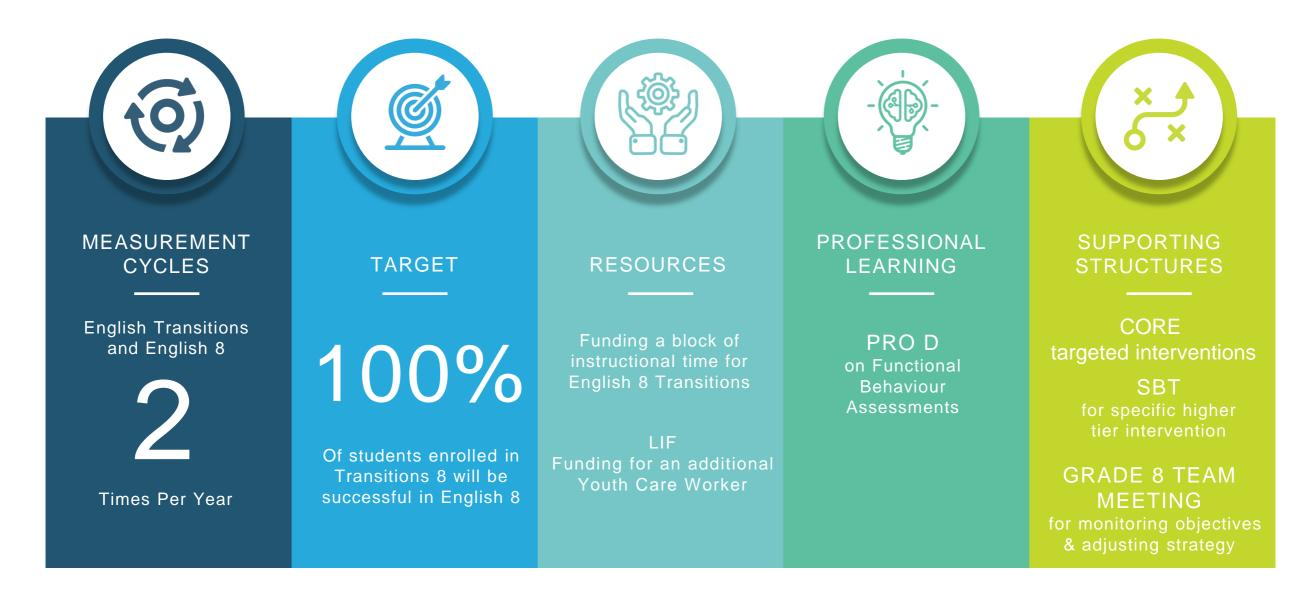
#### STRATEGIC INQUIRY:

To what extent will practicing weekly vocabulary in all classes increased literacy levels for all students.





## STRATEGIC TARGETS AND MEASURES





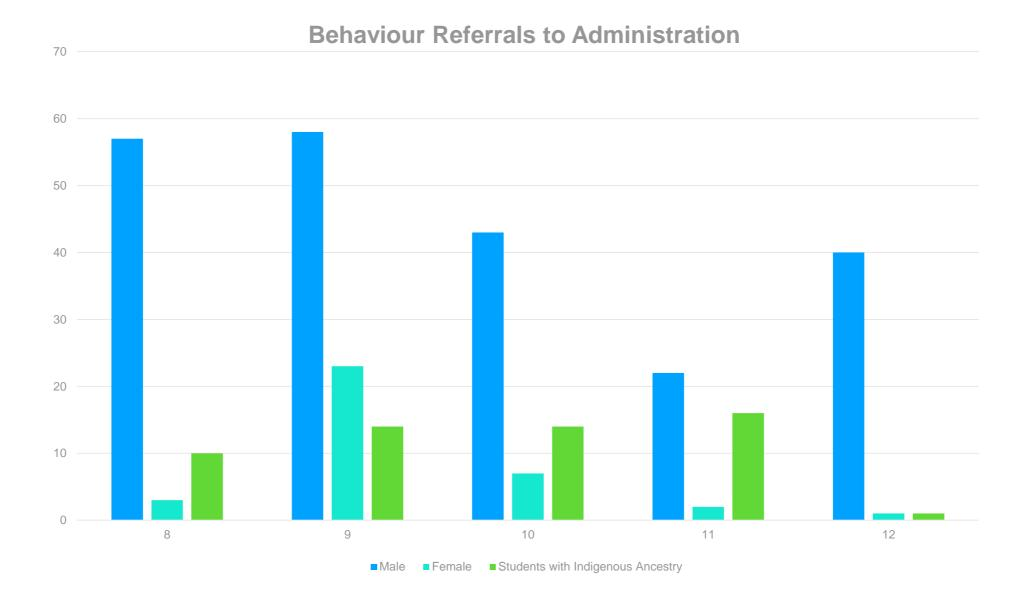
## STRATEGIC PRIORITY THREE

Excellence in Teaching and Leadership

GOAL Increase staff capacity with respect to social and emotional learning.



### **OFFICE REFERRALS**



This table shows the number of referrals, not the number of students (some students have multiple referrals). The majority of students referred to administration for assistance are boys. This is not a new phenomenon. Together, the staff will develop strategies for improvement.



## STRATEGIC PRIORITY THREE

# Excellence in Teaching and Leadership

#### STRATEGIC NARRATIVE:

86% of our Behaviour Referrals were for boys. Within each grade, the range was 71% (grade 9) to 98% (grade 12). This data leads us to believe we need to establish a shared understanding and common language about how to create welcoming, caring, respectful and safe schools by learning more about trauma-informed practice. This will support all students, particularly boys.

#### STRATEGIC FOCUS:

Staff will be engaged in professional learning on Trauma-Informed Schools.

#### STRATEGIC INQUIRY:

If staff focus on Trauma-Informed professional learning, will staff feel better equipped to respond to student behaviour.





## STRATEGIC TARGETS AND MEASURES

MEASUREMENT CYCLES	TARGET	RESOURCES	PROFESSIONAL LEARNING	SUPPORTING STRUCTURES
Report to staff on Behavioral Referrals 3 Times Per Year	Reduce the percentage of Behavioural Referral for boys by	LIF Funding for Youth Care Worker Professional Development – Trauma Informed Schools Online Course	CPI: Non-Violent Crisis Intervention Training MENTORSHIP Expand on gains from 2020-21 TRAUMA INFORMED SCHOOLS	STAFF MEETING Trauma-Focused Schools Online Course. To be delivered during staff meetings

