

## Adobe

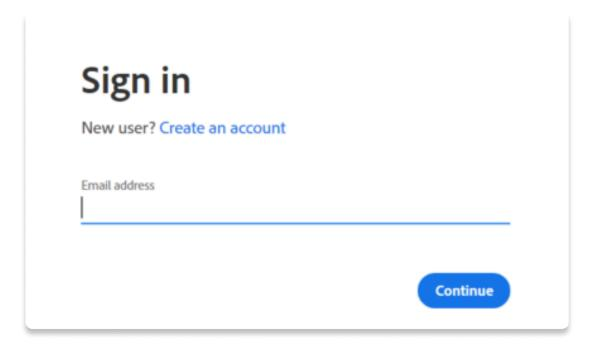
## Sign In Guide

## How to login to the Adobe Suite/Creative Cloud

1 Navigate to the bottom-left corner of your toolbar and click the **Windows** button.

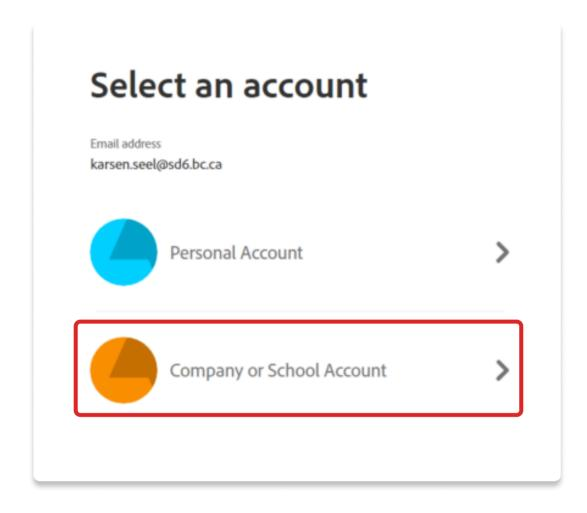


- 3 Sign in using your SD6 email. (FirstName.LastName@sd6.bc.ca).

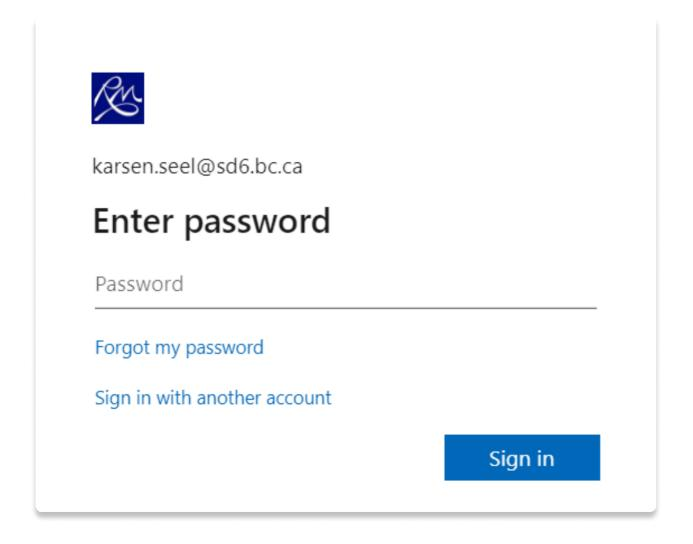




4 If prompted, select Company or School Account.



Enter your SD6 password (the same password used to login to your computer). Press **Sign in**.





6	Once signed in, you may close Adobe Cloud.
7	You may now utilize the updated Adobe Suite
	For any additional support, please contact Tech Systems Support.